Lilac borer/ ash borer

Identification

- On ash and lilac.
- Round holes about 3/16-inch in diameter appear on the trunk and branches.
- May have sawdust-like material in rough areas of the bark.

Control

• Spray the trunk and large branches with permethrin (Astro, Hi-Yield 38 Plus) or bifenthrin (Onyx)* around May 10 and repeat in 3 weeks.

Red oak borer

Identification

- On red, bur and other oaks.
- Wet spot on the bark.
- Sawdust-like material may be present on the bark and ground.

Control

- Improve tree health by mulching and watering about 1 inch per week. Avoid overwatering.
- For high value, heavily infested trees, spray the trunk with permethrin (Hi-Yield 38 Plus)* in July or treat the soil with imidacloprid (Merit, Bayer Advanced Tree & Shrub Insect Control) in May of odd-numbered years.

Carpenterworm

Identification

- On ash, cottonwood and other broadleaf trees.
- Round holes up to about 1/2-inch in diameter appear in the bark of the trunk and branches.
- Sawdust-like material on the bark and ground.

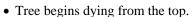
Control

- Improve tree health by mulching and watering about 1 inch per week. Avoid overwatering.
- Chemical controls are typically not very effective, but an application of parasitic nematodes sometimes provides good control.



Identification

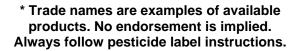
• On paper birch or other birch with white bark.



- Swellings may appear in the stems.
- D-shaped holes, 1/8-inch across, in the bark.

Control

- Spray trunk and branches with permethrin (Astro, Hi-Yield 38 Plus) or bifenthrin (Onyx) in late May and repeat in 3 weeks or treat soil with imidacloprid (Merit, Bayer Advanced Tree & Shrub Insect Control) in March (has 60-day delay). Can trunk inject for emergency treatments with imidacloprid (Pointer, Imicide, Ima-jet).*
- Improve tree health by mulching and watering about 1 inch per week. Avoid overwatering.



Mark Harrell, Rachel Allison, and Laurie Stepanek Nebraska Forest Service, University of Nebraska More information: www.nfs.unl.edu

Photo credits: Elm leaf beetle: Dave Leatherman, Colo. State Forest Service Spider mites 1 & 2; Whitney Cranshaw, Colo. State University








The University of Nebraska-Lincoln does not discriminate based on gender, age, disability, race, color, religion, marital status, veteran's status, national or ethnic origin, or sexual orientation.



Nebraska Forest Service

Insect Pests of Broadleaf Trees

Caterpillars



Identification

- On many broadleaf trees.
- Foliage is missing, stripped or partially chewed.
- Insects are present.

Control

- Caterpillars almost never cause permanent harm to broadleaf trees. Damage is temporary, so a control is rarely needed.
- For a small tree, knock the insects off the tree.
- For larger trees, if a control is desired, spray with Bacillus thuringiensis (Dipel), spinosad (Conserve), permethrin (Astro, Hi-Yield 38 Plus), or carbaryl (Sevin)* when larvae appear.



Fall webworm

Identification

- Mostly on cottonwood but can be on many trees.
- Web nests are present near the ends of branches in mid to late summer with caterpillars inside.



- Usually not needed for the health of the tree.
- Spray with Bacillus thuringiensis (Dipel), spinosad (Conserve), permethrin (Eight, Astro, Hi-Yield 38 Plus), carbaryl (Sevin)* or other product labeled for caterpillars when webs appear (mid summer).

Mimosa webworm





Identification

- On honeylocust.
- Dead leaves are webbed together with a caterpillar inside.

Control

• Spray with Bacillus thuringiensis (Dipel), spinosad (Conserve), permethrin (Astro, Hi-Yield 38 Plus)* or other product labeled for caterpillars when webs appear (June & August).

Bagworm

Identification

- On many trees.
- Bags made of dead leaves hang from branches and have a caterpillar inside.



Control

- Spray with Bacillus thuringiensis (Dipel), spinosad (Conserve), permethrin (Eight, Astro, Hi-Yield 38 Plus), tebufenozide (Mimic), bifenthrin (Talstar), deltamethrin (DeltaGard)* or other product labeled for caterpillars when bags appear (early June).
- On a small tree, hand pick and destroy bags.

Elm leaf beetle

Identification

- On Siberian and American elm.
- Blackish larvae are present.
- Leaves have holes or the bottom layer eaten with just the top layer and veins remaining.
- Leaves turn brown and drop from the tree.

Control

- Usually not needed for the health of the tree.
- Spray with imidacloprid (Bayer Advanced 12-Mo. Tree & Shrub Insect Control), spinosad (Conserve), permethrin (Eight, Astro, Hi-Yield 38 Plus), or carbaryl (Sevin) when larvae appear, or treat soil with imidacloprid (Bayer Advanced 12-Mo. Tree & Shrub Insect Control, Merit)* (60-day delay).

Spider mites





Identification

- Mostly on honeylocust.
- Leaves develop small yellow spots, especially near the base of the leaflet or leaf, then turn mostly yellow or brown.
- Many tiny mites and mite eggs can be seen with a magnifying glass.

Control

- Spray when mites are present (as early as April, but mostly June through August). Make a second application 7 to 10 days later with a different (to reduce resistance) or same product.
- Products available include horticultural oil/ growing season oil (Volck, Saf-T-Side), insecticidal soap (Safer, Concern), bifenazate (Floramite), spiromesifen (Forbid), etoxazole (TetraSan), and abamectin (Avid).*

Aphids

Identification



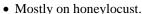
- On many trees.
- Small insects present, usually in groups.
- Sticky honeydew or a dark mold covers leaves, the ground and objects under the insects.

Control

- Usually no control is needed.
- Spray with insecticidal soap (Safer, Concern), horticultural oil/growing season oil (Volck, Saf-T-Side)* or other labeled product when insects appear.

Plant bugs

Identification



• Leaves are twisted or do not emerge.

Control

- Usually no control is needed.
- Spray as for aphids with soap, oil or other labeled product* when leaves fail to appear in the spring.

Lace bugs

Identification

- Mostly on hackberry, linden, oak and sycamore.
- Leaves have yellow spots or turn yellow or brown.
- Small black spots or lacy insects are on the leaves.

Control

 Spray as for aphids with soap, oil or other labeled product* when insects appear (June).

Oystershell scale

Identification

- Mostly on ash and maple.
- Branches die and hold leaves later into the fall.
- Scales are present on the stems.

Control

 Spray as for aphids with soap, oil or other labeled product* when eggs hatch and yellow crawlers appear (late May; some products are NOT for maples). Repeat as directed.

